


Student Enrollment Verifications

Purpose: The following instructions describe how a student can access the **Student Enrollment Verifications (Student Clearinghouse)** to retrieve documents to verify current/past enrollment, and run degree/enrollment audits.



Last updated: 11/15/2012 Page 1



Step Action


3. Click the desired option:



Option/link	Details
Obtain an	Select Current enrollment or All enrollment below
enrollment certificate	the link.
	Click the Obtain an enrollment certificate link.
	The Enrollment Verification Certificate opens as a
	PDF in a separate window.
	You may save or print the PDF.
enrollment	Select the enrollment information on file link.
information on file	Enrollment by term is displayed. Click the Status
	link to view status code descriptions.
	The past two years data displays. To view prior
	information, click the All History button.
student loan	Select the student loan deferment notifications
deferment	link.
notifications	

Page 2 Date Created: 11/15/2012

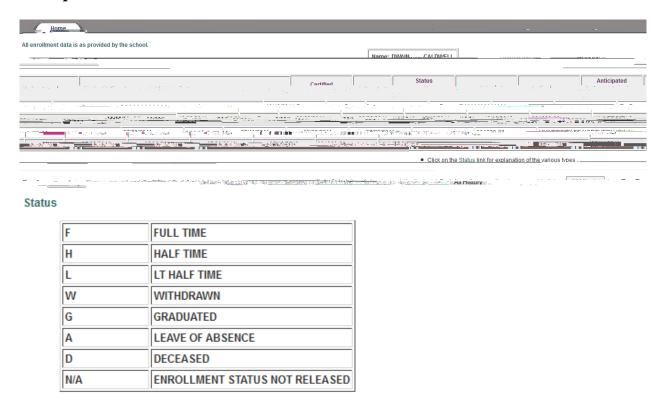




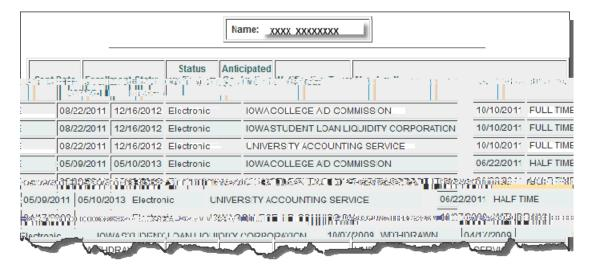
Last updated: 11/15/2012 Page 3



Example - Enrollment Information on File



Example – Student Loan Deferment Notifications



Page 4 Date Created: 11/15/2012

